
Invoice Automation Checklist

An action plan for getting started with the automation of your invoice process



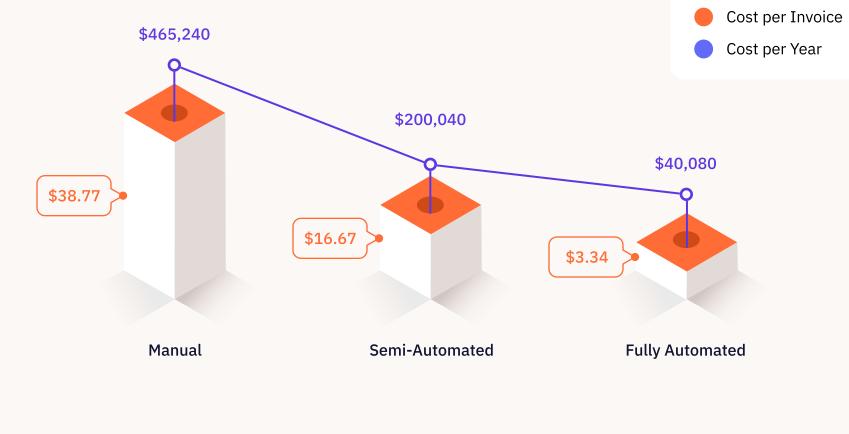


manual or inefficient invoicing

Move away from

using technology to streamline their invoicing achieve up to 80% lower invoice processing costs than the average. An efficient invoicing system can fit seamlessly into your tech stack and provide greater billing flexibility for your customers.

Besides saving time and human effort, companies



your invoice automation

Here's a checklist to kick start



Catalog

Configure the currencies that you will be accepting. Simplify complex hierarchies into simple parentchild relationships

Create and manage plan catalog including addons,

and one-time charges for multiple products with

Product family mapping

cancellation.

charge.

- - Bill all customers on a specific date, base it on their

sign up, or set custom dates using <u>calendar billing</u>.



Automate Tax

Management

Configure Your

Set up metered components and their billing frequencies in case of a <u>usage-based billing</u> model.

Auto-calculate prorations in case of upgrades or

downgrades and set rules for charges upon

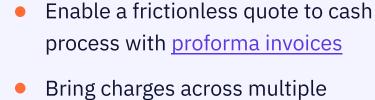
Configure country-specific taxes for accurate tax

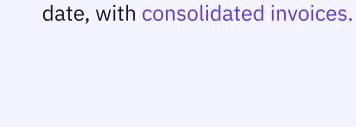
calculation. Taxes are then applied by the billing

software whenever an invoice is generated for

either a subscription, renewal, or a one-time







Operations Workflow

Customize invoices in terms of

billing periods, line items, and

subscriptions, add-ons, and more

into a single invoice, on a single

more, before sending them.

Set Up a Smooth Invoicing Accurately measure usage and bill

support

Choose Retry mode

Mark as void >

After 1,4,9 days from due date >

accordingly with multi-decimal

clear, understandable format.

Break down all invoice details into a

Provide Net-D to customers to give

them a payment grace period that

corresponds to their procurement

and approval process.

Automate Revenue Recovery

Use backup payment methods like

Collect payments ahead of time

Smart Dunning: Automate the right

through advance invoices.

times to retry payments.

digital wallets.

attempts.

Customize retry frequency from invoice date

What happens to the invoice after failed dunning?

Upto 12 retries. Chargebee uses transaction patterns to improve payment recovery.

Customize retry frequency based on your

Custom ~

business requirements.

Build dunning rules that align with your billing logic. Recover up to 80% more revenue

than a manual process by configuring

as many as 12 automated dunning



Using Chargebee is also one less area we have to worry about as we scale. We know that it'll adapt to most if not all situations that'll come up in the future, onboard new employees, add plans etc. We know

Chargebee will adapt and letus envolve and that's really comforting to know. **Robin Lambert**



Co-founder & CPO, Livestorm

Create Accurate, Clear, and Customizable **Recurring Invoices with Chargebee**

PERCONA

freshworks





Envoy Calendly Study.com



okta

